

MP20 2-in-1 Package



Model

MP20 2-in-1 Package

Product Description

Planetary Mixer, 20 litre, Heavy Duty with Stand and 10 litre conversion kit

Product Code 5MP20-PACKAGE



Standard Features

This package is two mixers in one; a 20 litre planetary mixer with a 10 litre conversion kit and a stand.

The perfect mixer to not only mash almost 7kg of potato at a time, but also be able to mix, or whip smaller quantities using the conversion kit. Saving both space and money vs having 2 mixers in the kitchen.

- Heavy duty 20ltr, bench mounted, gear driven, planetary mixer •
- Particularly suitable for bakeries, hotels, restaurants, canteens etc •
- Easy to operate
- Planetary mixing action ensures perfect results
- High torque motor allows mixing of stiffer doughs and larger batches
- 3 fixed speeds: 140, 260 and 473 rpm
- Easy speed-shifting
- Interlocking bowl guard and bowl lift
- Stainless steel safety guard with ingredient chute and automatic shut-off when guard is opened at any speed
- Industry standard #12 attachment hub
- Thermal overload protection (NVR device)
- Emergency stop button
- Long lasting lubricant providing abrasion resistant transmission
- Transmission gears are made of heat treated, hardened steel
- Heavy duty cast-iron frame
- Non-slip rubber feet
- Quiet operation •

Accessories / Attachments Included

1 x Whisk	1 x 10ltr Reduction whisk	1 x Stand
1 x Beater	1 x 10ltr Reduction beater	
1 x Dough hook	1 x 10ltr Reduction dough hook	
1 x 20ltr Stainless steel bowl	1 x 10ltr Reduction bowl	

Warranty

Covered by Metcalfe 3-year warranty (1st year parts and labour, 2nd & 3rd years parts only) and full after sales service.

Note: The minimum requirement for all electrical equipment's correct operation is an air temperature of between +5°C and +40°C. Mixers should not be operated in a cold store.

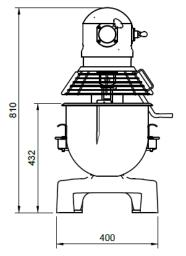


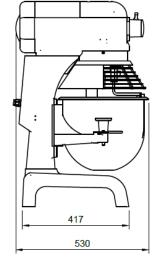


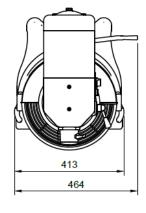
MP20 2-in-1 Package

Specifications

/15	
Model	MP20 2-in-1 Package
Product Code	5MP20-PACKAGE
Bowl Capacity (I)	20
Duty	Heavy duty
Speed (rpm)	3 fixed speeds 140 / 260 / 473
Belt or Gear Driven	Gear driven
Location	Stand (included)
Attachment Hub	Yes
Timer	No
Phase (Ø)	Single
Voltage (V)	230
Frequency (Hz)	50
Current (Amp)	5.5
Power (kW / hp)	0.375 / 0.5
Power Connection	13 Amp (3 Pin Plug)
Items Included	Bowl, Beater, Whisk, Dough Hook, Stand & 10ltr Reduction Parts
Optional Accessories	Trolley
Overall Dimensions D x W x H (mm)	530 x 464 x 810
Net Weight (Kg)	98
Packed Dimensions D x W x H (mm)	620 x 520 x 1000
Packed Weight (Kg)	110
Volume (m3)	0.32
Warranty	3 year







We reserve the right to alter the specification and technical details for this item at any time without prior notice.

Metcalfe Catering Equipment Ltd Haygarth Park Blaenau Ffestiniog Gwynedd, LL41 3PF



5/2025